

Lineup

		Pitch	Number of	Inter	face	Inside D	Device	Cable	Top of	Optical	Board N	Mounting	Method		able Wi		Compatible Specification /	
Series		(mm)	Pos.	Cable- to-P.C.B.	Panel In-line	Board-to- board	Cable- to-P.C.B.	In-line	Board	Connector	Through Hole	SMT	Press Fit			Crimping	Remark	Page
A STATE OF THE PARTY OF THE PAR	HDR	0.8	14, 26, 50	•	•	•	_	•	_	_	•	•	_	•	•		Camera Link Screw Lock / Spring Lock	6
Frank.	HDRA	0.8	36~200	•	_	-	—	_	_	_	•	-		_	•		VHDCI Screw Lock / Spring Lock	6
STORY SAN	TAK	2.0	4, 6, 8	•	_	_	_	•	_	_	•	-		_		•	Positive Lock Mechanism	7
11	TAT	2.0	4		_	—		•	_	_		-	_	_			Positive Lock Mechanism Water Proof IPX9K	7
	SD		_		_	_		-	•	_		•		_			Memory Card Sokets UHS-I/II SDIO	8
100 141	MOD	1.02	4, 6, 8	•	_	_		_	_	_	•	•	_	_			Modular Jack connector Screw Lock	9
	PCR	1.27	20~96	•	•	_	——————————————————————————————————————	•	_	_	•	_		•	•		Screw Lock / Spring Lock	10
4	PCR	1.27	20~128		_	Horizontal Vertical Parallel	——————————————————————————————————————	-	_	_	•	-		_			-	10
	PCS	1.27	20~96	•	•	_	——————————————————————————————————————	-	_	_	•	•		•	•		SCSI-II,III Screw Lock / Spring Lock Daisy Chain	10
-	PCS	1.27	34~150		_	Horizontal Vertical Parallel	——————————————————————————————————————	-	_	_	•	_		_			_	10
40	RPS	1.27	20~120	_	-	_		-	_	_	•	-	_	_	•		Latch Lock Mechanism Daisy Chain	10



Line up 2-3

Application · · · · · 4 - 5

Products 6-15

Service & Solutions · · · · 16-17

Company Profile · · · · 18







Outles		Pitch	Number of	Inter	rface	Inside D)evice	Cable	Top of	Optical		Mounting	Method		able Wi		Compatible Specification /	
Series		(mm)	Pos.	Cable- to-P.C.B.	Panel In-line	Board-to- board	Cable- to-P.C.B.	In-line	Board	Connector	Through Hole	SMT	Press Fit	Soldering	IDC	Crimping	Remark	Page
5:	MR	2.6	8~96	•		Horizontal Vertical Parallel	_		_	_	•	_	_	•	_	•	Screw Lock / Spring Lock	11
	LPC	2.0	1~60	_	_	Vertical Parallel	•	—	•	_					•	•	Pin Header Jumper Plugs	12
	FFC	2.54	1~144	_		Vertical Parallel	_		•			_				_	Pin Header Jumper Plugs (DIC Series)	12
	НКР	2.54	2~70	_		Vertical Parallel	•	_			•	_				•	_	12
	DIC	2.54	1~24	_	_	_	_		•	_	•	_		_		_	Pin Header Jumper Plugs	12
	HCN	2.54	4	_	_	_	•		_	_		_			•	_	CompoNet Positive Lock Mechanism	13
3/1/	PCL	8.8	2	_	_	_	_	•	_	_		_			_	•	For Power	13
=	HSA	1.27	22	_		Vertical Horizontal	_		_	_	•	•				_	SATA	13
7	HSAS	1.27	29	_	_	Vertical	_			_	_	•	•	_		_	SAS	13
	QZAC	0.5	60	_	_	Parallel	_	_	_	_	_	•		_	_	_	Floating	14
	QZAC-A	0.8	20	_	_	Parallel	_		_	_		•				_	Floating	14
	LVX	0.4	30, 40	_		_	•					•	——————————————————————————————————————	•	_	_	Micro Coaxial Cable	14
4	TAE	2.0	2	_		_	•	_	_	_	_	•	_	_	_	•	_	14
	AKX	0.8	20			_	—				_	•	_			_	SFP SFP+	14
of the second	LGC	_	1, 2, 4	_	_	_	_	_	_	•	_	_	_		_	_	SC Shape LC Shape Connector for Silica Fiber	15
	LGP	_	1, 2	_	_	_	_		_	•	_	_	_		_	-	SMI Shape F05 Shape F07 Shape Connector for POF	15

Application

Factory Automation





Robot

Semiconductor Manufacturing Equipment

We have accumulated track records and have gained the trust of our customers for 50 years in the field of FA equipment where robustness and long term reliability are required. In recent years we are also proposing products that are adopted to miniaturization and high speed.







TAK Series

PCR Series





MR Series

Sockets for SD Memory Cards

HCN Series

Automotive





Dashboard Camera

Dashcam

In the 80 years of history, based on the technical capabilities we have cultivated in various markets, and developing products that are suitable for on-board equipment. We are contributing to informationization of cars with dashboard cameras and such.





TAK Series

TAT Series





TAE Series

QZAC-A Series

Consumer Product





Digital Still Camera Digital Video Camera

Projector

We are developing products with added high-value, such as standard products and products filled with originality. Our products are adopted by light users to professionals.







Sockets for SD Memory Cards

LVX Series

HSA Series





QZAC Series

PCL Series

Information-processing Equipment





Server

Industrial PC

We provide products that suit the customer's usage from interface for connecting with the network, board connectors used for information devices and such.







HSA Series

PCR Series

AKX Series





HSAS Series

MOD Series

Communication Equipment





Router

Business Phone

Communication equipment which HTK excels at, are products that are excellent in long-term reliability and robustness, and developed as products according to the changing demands with the times.



Measuring Instrument





Measuring Instrument for Plant

Measuring Instrument for Measurement

Measurement instruments used at production sites are expected to be used for a long time. Our products are developed with excellent environment resistance and suitable for long-term use.







HDR Series

PCR Series

LGC Series





TAE Series

HKP Series

Medical Equipment





CT

Medical PC

We develop high quality, reliable and highly customized products with noise measures, high speed transmission that are required for medical equipment, and are accumulating track records as well.



Security Equipment





Security Camera

Disaster Prevention Radio

Many of our products are adopted for security equipment to protect security and safety. Our products are actively being used in a variety of security fields.



0.8mm Pitch Interface connectors

▶HDR/HDRA Series

Multi-core / Small / Fast / Robust Interface Connector



Outline

Smaller size which are suitable for work, robust lock mechanism, measures for EMI and high speed transmission with the metal shell are demanded by interface connectors. HDR/HDRA series is a product that sufficiently meets all these requirements.


With 8 types of number of pos. variations, it is adoptable with the usage method by allowing selection between DIP/SMT, and spring lock/screw lock for cable assemblies.

Small Size



When compared to our company's 1.27mm pitch connector, it realizes about 70% reduction in the mating area and about 50% reduction in the mounting area.

Robust

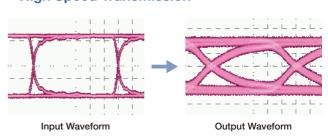


The D-type shell structure prevents mis-fitting and preventing twisted fitting. By mounting the lock pin on the DIP, it increases board retention strength.

HDR/ HDRA Series List

Series Name	Male / Female	Туре	Tail shaped	Mounting / Wiring method	Number of pos.
			Right-angle	Through Hole	14,26,50
		For Board	nigiit-aligie	SMT	14,26
	Female		Straight	Through Hole	14,26
HDR	remale		Straight	SMT	14,26
		For Cable	_	IDC	14,26,50
		TOT GADIE		Soldering	14,26
		For Board	Right-angle	Through Hole	26
	Male	rui buatu	nigiit-aligie	SMT	14,26
	iviaic	For Cable	_	IDC	14,26,50
		TOT GADIE		Soldering	14,26,50
	Female	For Board	Right-angle	Through Hole	36,68,100, 136,200
HDRA	I GIIIAIG	TOT DOGTO	Straight	Through Hole	68,100
			Otraigitt	SMT	68
	Male	For Board	Right-angle	Through Hole	68
	iviaic	For Cable	_	IDC	36,68,100

High Speed Transmission



It is compatible with high speed serial transmission such as LVDS, HDMI 1.4, USB 3.0. We will make optimum suggestions according to the customer's requests.

* Please consult with us regarding transmission characteristics and board design as it depends on the customer's usage environment.

▶ HDR Series



Specification	
Current Rating	0.5A/ Pin.
Insulation Resistance	$500 M\Omega$ at 250V D.C.
Dielectric Withstanding Voltage	350V A.C.(r.m.s.) for a minute
Contact Resistance	70mΩ MAX.
Operating Temperature	-55°C to +105°C
Plug and Play Number of Times	5,000 times

▶ HDRA Series



Specification	
Current Rating	0.3A/ Pin.
Insulation Resistance	100M Ω at 500V D.C.
Dielectric Withstanding Voltage	250V A.C.(r.m.s.) for a minute
Contact Resistance	100mΩ MAX.
Operating Temperature	-55°C to +105°C
Plug and Play Number of Times	2,000 times

Compact High-speed Transmission Connectors

▶TAK/TAT Series

High speed transmission realized with full shielding Compatible with waterproof applications

Outline

The TAK/TAT series was developed as a connector for on-board equipment. It is compatible with high speed transmission such as USB/LVD, and with the full shield structure using a metal shell, is a product that is conscious of EMI characteristics. By also developing waterproof In-line connector compatible with IPX9K for the TAT series, we have increased the variation possible, which is adopted for use in a wide range of equipment. Currently beside automobiles, it is also active in markets where high quality and performance are demanded, such as industrial equipment and medical equipment.

Key Variations (Maximum 7 types)



When using multiple same model connectors with the same number of pos., the possibility of mis-fitting increases. TAK series has a maximum of 7 key variations, and the color is changed for each key shape, so the shape and visual confirmation prevents mis-fitting.

Insulator Color	Black	Blue	Brown
Key Shape			
Green	Gray	Orange	Red

• Full Shield Structure



The fitting portion is also surrounded with a metal shell, adopting a structure to reduce noise. By strengthening the EMI characteristics, it is designed for high speed transmission for USB / LVDS and such.

Waterproof Performance



Waterproof test scenery

The TAT series retain the waterproof ability.

Conducting waterproof tests, it has passed the industry's highest IPX9K rating.

▶ TAK Series



Specification	
Current Rating	TAK-V: 2.5A/ Pin. TAK-A: 1A
Insulation Resistance	1,000MΩ at 500V D.C.
Dielectric Withstanding Voltage	500VA A.C.(r.m.s.) for a minute
Contact Resistance	50mΩ MAX.
Operating Temperature	-40°C to +105°C


▶ TAT Series



Specification	
Current Rating	2.5A/ Pin.
Insulation Resistance	1,000MΩ at 500V D.C.
Dielectric Withstanding Voltage	500V A.C.(r.m.s.) for a minute
Contact Resistance	50mΩ MAX.
Operating Temperature	-40°C to +105°C

Sockets for SD Memory Cards

Realize Highspeed Performance!
Compatible UHS Interface Socket

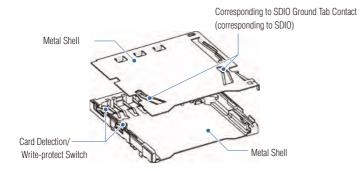


Outline

This is a SD memory card socket that is used for many markets and usage from consumer equipment to industrial equipment.

We also have UHS- I , UHS- II compatible types of two products which have an even higher transfer speed. Both have standard / reverse type and with a double-sided metal shell structure unique to our company, provide high robustness and reliability that is not available elsewhere.

Both-side Metal Shell Structure



By adopting a double-sided metal shell structure, it has also realized noise reduction, increased robustness, and increased heat dissipation.

The noise generated by high-speed transmission has been reduced by 20% compared with conventional products. Heat dissipation due to high speed and high density is allowed to escape, and suppresses performance deterioration (internal card temperature, 8°C reduction compared to conventional products). Robustness that is 6 times higher than conventional products have been realized.

UHS interface

This is the type of bus interface of the SD standard that the SD Association is developing.

	Normal speed High speed	UHS-I	UHS-II
Pin layout	1	1	(<u>1111111</u>
Applicable for UHS-I Usable card	•	•	_
Applicable for UHS-II Usable card	•	•	•
Transfer speed	12.5MB/s 25MB/s	104MB/s	312MB/s

It is compatible with high speed in the order of normal speed < high speed < UHS- I $\,$ < UHS- II $\,$.

Variations



UHS-I Standard Mount



UHS-I Reverse Mount



UHS-II Standard Mount



UHS-II Reverse Mount

Sockets for SD Memory Cards



Specification	
Current Rating	0.5A/ Pin.
Insulation Resistance	1,000MΩ at 500V D.C.
Dielectric Withstanding Voltage	500V A.C.(r.m.s.) for a minute
Contact Resistance	100mΩ MAX.
Operating Temperature	-25°C to +90°C

Modular Jack Connectors

▶ MOD Series

Adopted for static electricity measures / through hole reflow Modular Jack Connectors



Outline

MOD series is the modular jack connector. We have a lineup of characteristic variation such as DIP/SMT, screw lock attached, static electricity measures type.

The static electricity measures type is a product using a shielding plate and takes measures against electrostatic discharge. Holding metal fittings are compatible with through hole reflow, and can be mounted simultaneously with other SMT parts, and are useful for improving mounting efficiency.

Static Electricity Measures



A shielding plate is interposed between the shield and the terminal to improve electrostatic resistance. We have realized the industry-leading electrostatic discharge protection of 10 kV to prevent failure and malfunction due to static electricity.

Through Hole Reflow



The static electricity measures is compatible with through hole reflow.

The retainer uses a DIP structure to strengthen peeling strength. Designed with consideration for heat conduction efficiency, it enables simultaneous mounting with SMT compatible parts, contributing to 1 reflow mounting and productivity improvement.

Variations



Static Electricity Measures Type (1 port)



Static Eelectricity Measures Type (2 ports)



Retainer

Screw Lock Type



Shell Type

▶ MOD Series



Specification

Current Rating
Insulation Resistance
Dielectric Withstanding Voltage
Contact Resistance

0.5 to 1.5A/ Pin. 100M Ω at 100V D.C. 500V A.C.(r.m.s.) for a minute Static Electricity Measures Type: 100m Ω or less With Shell Type: $20m\Omega$ or less

Operating Temperature -40°C to +70°C

1.27mm Pitch Connectors

▶ PCR/ PCS/ RPS Series

The wide range of variation covers various requirements



Outline

The 1.27mm pitch connector is a connector which is active even today even though miniaturization has progressed from long-term achievements and reliability, especially in the industrial equipment market.

At HTK, a wide variety of variations are available for interface, board-to-board, cable-to-P.C.B. and 1.27 mm pitch connectors.

■ PCR/ PCS/ RPS Series List

			/		Туре			Tail Sh	Tail Shaped Mounting / Wiring Method		Method			
Series Name	ρ	Male/ Female	Interfa	ace	Board	Cable-	-to-P.C.B.	Straight	Right-	Mounting	Connection		Number of Pos.	
	Опарс	Tomaic	For Cable	For P.C.B.	-to- board	For P.C.B.	For Cable	Straight			Soldering	IDC		
			_	•	_	-	_	•		•	-	-	20,28,36,50,68,96	
		Male	•	-	_	-	_	_	_	-	•	•	20,28,36,50,68,96	
PCR	Bellows type		_	-	•	_	-	•	•	•	-	-	20,34,48,68,80,96,128	
		турс	Eomolo	•	-	_	_	-	_	_	-	•	•	20,28,36,50,68,96
		Female -	_	-	•	_	_	•	•	•	-	-	20,34,48,68,80,96,128	
			_	•	_	_	-	•	•	•	-	_	20,28,36,50,68,80,96	
		Male	•	-	_	_	-	-	_	-	•	•	20,26,28,36,50,68,100	
PCS	Dintuna		_	-	•	_	_	•	•		-	_	34,48,68,96,128,150	
PC3	Pin type		_	•	_	_	_	•	•		-	-	26,50,68,100	
		Female	•	-	_	_	_	_	-	_	•	•	20,28,36,50,68,80,96	
			_	-	•	_	_	•	•		-	_	34,48,68,96,128,150	
	Din tuno	Male	_	-	-	•	_	•	•	•	-	_	20,26,34,40,50,52,60,68,80,100,120	
RPS	Pin type Female	_	-	_	<u> </u>	•	_	_	_	-	•	20,26,34,40,50,52,60,68,80,100,120		

▶ PCR Series Interface



Specification	
Current Rating	1A/ Pin.
Insulation Resistance	1,000MΩ at 250V D.C.
Dielectric Withstanding Voltage	500V A.C.(r.m.s.) for a minute
Contact Resistance	35mΩ MAX.
Operating Temperature	-40°C to +105°C

▶ PCR Series Board-to-board



Specification	
Current Rating	1A/ Pin.
Insulation Resistance	1,000MΩ at 500V D.C.
Dielectric Withstanding Voltage	750V A.C.(r.m.s.) for a minute
Contact Resistance	35mΩ MAX.
Operating Temperature	-40°C to +105°C

▶ RPS Series Cable with Board



Specification		
Current Rating	1A/ Pin.	
Insulation Resistance	1,000M Ω at 500V D.C.	
Dielectric Withstanding Voltage	750V A.C.(r.m.s.) for a minute	
Contact Resistance	30mΩ MAX.	
Operating Temperature	-40°C to +85°C	

▶ PCS Series Interface



Specification	
Current Rating	1A/ Pin.
Insulation Resistance	100MΩ/ 1,000MΩ at 500V D.C.
Dielectric Withstanding Voltage	PCS: 750V A.C.(r.m.s.) for a minute
	PCS-XE: 500V A.C.(r.m.s.) for a minute
Contact Resistance	35mΩ MAX.
Operating Temperature	-55°C to +105°C

▶ PCS Series Board-to-board



Specification	
Current Rating	1A/ Pin.
Insulation Resistance	100M Ω at 500V D.C.
Dielectric Withstanding Voltage	750V A.C.(r.m.s.) for a minute
Contact Resistance	35mΩ MAX.
Operating Temperature	-55°C to +105°C

Multi-core Type Connectors

MR Series

Long seller for over 50 years Abundant achievements and high reliability



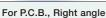
Outline

The MR series is a rectangular connector that has been available for a long time, more than 50 years since its release. It is adopted for use in many equipment, centered mainly on FA equipment, and is a product that is expanded to a number of variations.

We have connectors for board, cable, panel, cable In-line and there are 8 types of number of pos., from 8 to 96 for each.

Variations







For P.C.B., Straight



For Cable



MR Series List

Male/ Female	Туре	Straight	Right-angle	Connection Method	Number of Pos.
Male	For P.C.B.	•	•	-	8,16,20,25,34,50,96
iviale	For Cable	_	-	Soldering / Wrapping / Crimping	8,16,20,25,34,50,60
Famala	For P.C.B.	•	•	-	8,16,20,25,34,50,96
Female	For Cable	-	-	Soldering / Wrapping / Crimping	8,16,20,25,34,50,60

MR Series Interface

Specification	
Current Rating	3A/ Pin.
Insulation Resistance	1,000MΩ at 500V D.C.
Dielectric Withstanding Voltage	1,000V A.C.(r.m.s.) for a minute
Contact Resistance	30mΩ MAX.
Operating Temperature	-40°C to +55°C

ADVANCED INTERFACE SOLUTIONS

At HTK, the abundant interface connectors we have developed are called "ADVANCED INTERFACE SOLUTION". We are making proposals for customer's problems and to resolve these problems by combining abundant variations and advanced features.







Multi-core Type Connectors MR Series

- ·Wide range of variation
- ·Long seller for over 50 years



Modular jack connectors static electricity measure type MOD Series

- ·Electrostatic discharge protection 10kV
- •Increased peeling strength with through hole reflow adopted for the retainer.

0.8mm Pitch I/O Connectors HDR Series

- ·Multi-core / small / robust
- Measures for EMI and high speed transmission with the metal shell

1.27mm Pitch Connectors PCR Series


- ·Wide range of variation
- · Measures for EMI and robustness with the metal shell

Board Connectors Pin Headers for Internal Wiring

▶ LPC/FFC/HKP/DIC Series

Board connector that can be used in combination in headers, board-to-board, cable with board

Can be used in numerous scenes



Outline

The pin header prepared by HTK for the internal wiring connector is 2mm pitch (LPC series), or 2.54mm pitch (FFC/HKP/DIC series). The LPC/HKP series can also be used as a board-to-board or connector for cable-to-P.C.B..

It is possible to customize the pin header depending on the customer's needs.

■ LPC/ FFC/ HKP/ DIC Series List

Series Name	Pitch (mm)	Male/ Female	Tail Shaped	Number of Columns	Number of Pos.	Mounting / Wiring Method	Insulator Height(mm)
			Straight	1	1~30		1.4, 2.0
			Straight	2	4~60	T	1.4, 2.0, 3.0, 4.0, 4.8, 6.0, 8.0
		Male	Right-angle	1	1~30	Through Hole	_
		iviale		2	4~50		_
			Straight	2	6-50	SMT	2.0, 4.0, 6.5
			Right-angle	2	10-50	SIVII	_
LPC	2.0			1	2~25	Through Holo	5.0
			Straight	2	4~50	Through Hole	5.0
				2	6~22	SMT	5.0
		Female		1	2-20	Crimping	_
				2	4~44	Griffipilig	_
			_	2	10~50	IDC	_
				_	2	Junction Plug	_
			Straight Male Right-angle	1	1~52	Through Hole	2.54
		Mala		2	4~144		2.54
FFC		iviale		1	1~52		_
			nigiit-aligie	2	2~144		_
		Female	Straight	1	2~62		8.5, 15
			Straight	1	2~50	Through Hole	7.4
		Male	Straight	2	4~70		4.5, 6.5, 7.4, 16.3
	2.54	IVIAIC	Diaht anala	1	2~50		_
HKP	2.54		Right-angle	2	4~70		_
HIKE				1	2~50	Crimping	_
		Famala	_	2	4~70		_
	Female	Straight	1	2~50	Through Hole	9.5	
			Ottalgiit	2	4~70	Till ough note	9.5
		Male	Mala Ctraight	1 2	1~24	Through Hole	1.8
DIC	DIC	IVIAIC	Male Straight		2~20	Till dugit ribile	1.8
	Female	_	-	2	Junction Plug	_	

▶ LPC Series



Specification	
Current Rating	1A/ Pin.
Insulation Resistance	1,000MΩ at 500V D.C.
Dielectric Withstanding Voltage	500V A.C.(r.m.s.) for a minute
Contact Resistance	30mΩ MAX.
Operating Temperature	-25°C to +85°C

▶ FFC Series



Specification	
Current Rating	3A/ Pin.
Insulation Resistance	1,000M Ω at 500V D.C.
Dielectric Withstanding Voltage	1,000V A.C.(r.m.s.) for a minute
Contact Resistance	_
Operating Temperature	-40°C to +85°C

▶ HKP Series



Specification	
Current Rating	3A/ Pin.
Insulation Resistance	1,000M Ω at 500V D.C.
Dielectric Withstanding Voltage	1,000V A.C.(r.m.s.) for a minute
Contact Resistance	10mΩ MAX.
Operating Temperature	-40°C to +105°C


▶ DIC Series



Specification	
Current Rating	1A/ Pin.
Insulation Resistance	1,000MΩ at 500V D.C.
Dielectric Withstanding Voltage	1,000V A.C.(r.m.s.) for a minute
Contact Resistance	20mΩ MAX.
Operating Temperature	-25°C to +80°C

CompoNet Compliant Connectors

▶ HCN Series



Outline

Is a connector compliant to CompoNet reduced wiring system.

On top of the pressure welding type where cable end processing is not required and the terminal block type where it is possible to pull out in 2 directions, there also is an adapter that makes bidirectional branching possible.

UL certified E70604 (UL1977) E328667 (UL1059)

Specification	
Current Rating	Power supply: 4A, Signal section: 0.3A
Insulation Resistance	1,000M Ω at 500V D.C.
Dielectric Withstanding Voltage	1,000V A.C.(r.m.s.) for a minute
Contact Resistance	40mΩ MAX.
Operating Temperature	-30°C to +55°C

High Voltage Power Supply Connectors

▶ PCL Series



Outline

This is a power In-line connector with an incorrect insertion prevention key.

The withstanding voltage is 5 kV, 12kV, and 15kV, and because there is an incorrect insertion prevention, there are 3 types of 15kV product, and 2 types for the others and has increased workability and safety.

Specification	
Current Rating	7A
Insulation Resistance	1,000M Ω at 500V D.C.
Dielectric Withstanding Voltage	5kV D.C., 12kV D.C., 15kV D.C.,
Contact Resistance	20mΩ MAX.
Operating Temperature	-20°C to +150°C

Serial ATA Compliant Connectors

▶ HSA Series



Outline

This connector conforms to Serial ATA standard for the interface mainly adopted in HDD and SSD. The transmission rate is compatible to 1.5Gbps to 3.0Gbps.

Specification	
Current Rating	1.5A/ Pin.
Insulation Resistance	1,000M Ω at 500V D.C.
Dielectric Withstanding Voltage	500V A.C.(r.m.s.) for a minute
Contact Resistance	50mΩ MAX.
Operating Temperature	-20°C to +85°C

Serial Attached SCSI Standard Compliant Connectors

▶ HSAS Series



Outline


This connector conforms to Serial Attached SCSI standard for the interface mainly adopted in HDD for server machines. The transmission rate is compatible to 3.0Gbps.

Specification		
Current Rating	0.5A/ Pin., 1.5A/ Pin.	
Insulation Resistance	1,000MΩ at 500V D.C.	
Dielectric Withstanding Voltage	500V A.C.(r.m.s.) for a minute	
Contact Resistance	30mΩ MAX.	
Operating Temperature	0°C to +55°C	

Floating Connectors

QZAC Series

0.5 mm Pitch 60 Pos. 0.8 mm Pitch 20 Pos.



Outline The QZAC series of floating connector is a connector that absorbs mounting misalignment that occurs in vertical and horizontal directions with the movement of contacts. By absorbing the misalignment, it decreases the stress to the contact mounting section and contributes to the increase in long term reliability.

▶ 0.5mm Pitch Type


Specification	
Current Rating	0.3A/ Pin.
Insulation Resistance	1,000M Ω at 100V D.C.
Dielectric Withstanding Voltage	200V A.C.(r.m.s.) for a minute
Contact Resistance	160mΩ MAX.
Operating Temperature	-40°C to +85°C
Floating volume	XY direction ±0.5mm

▶ 0.8mm Pitch Type

Specification	
Current Rating	0.5A/ Pin.
Insulation Resistance	1,000M Ω at 250V D.C.
Dielectric Withstanding Voltage	250V A.C.(r.m.s.) for a minute
Contact Resistance	60mΩ MAX.
Operating Temperature	-40°C to +85°C
Floating Volume	XY direction ±0.8mm

Micro Coaxial Cable Connectors

▶ LVX Series



Outline The micro coaxial cable has superior flexibility and twisting property and furthermore has excellent $high\ speed\ transmission\ and\ noise\ measures.\ The\ LVX\ series\ is\ an\ micro\ coaxial\ cable\ connector$ that takes advantage of the micro coaxial cable features and contributes to saving space in

Specification	
Current Rating	0.2A/ Pin.
Insulation Resistance	100MΩ at 250V D.C.
Dielectric Withstanding Voltage	250V A.C.(r.m.s.) for a minute
Contact Resistance	100mΩ MAX.
Operating Temperature	-20°C to +70°C

Small Internal Wiring Connectors

▶ TAE Series



Outline Space saving of connectors, and higher definition of displays due to miniaturization of devices has advanced high speed image signals. The TAE series is a digital transmission connector that has been designed to satisfy the needs of this period.

Specification		
Current Rating	1A/ Pin.	
Insulation Resistance	1,000M Ω at 500V D.C.	
Dielectric Withstanding Voltage	500V A.C.(r.m.s.) for a minute	
Contact Resistance	20mΩ MAX.	
Operating Temperature	-30°C to +85°C	

SFP/SFP+Module Connectors / Cage

▶ AKX Series



Outline The AKX series is a connector and cage for SFP/SFP+module. This is used for the connection with the optical transceiver to convert electrical signals to optical signals.

It is mainly used for those that require high speed transmission such as servers and base stations.

Specification	
Current Rating	0.5A/ Pin.
Insulation Resistance	1,000MΩ at 250V D.C.
Dielectric Withstanding Voltage	300V A.C.(r.m.s.) for a minute
Contact Resistance	AKX-(SFP): 50mΩ MAX.
	AKX-B(SFP+): $35m\Omega$ MAX.
Operating Temperature	-40°C to +85°C





SC Optical Connectors

▶ LGC-300 Series



The LGC-300 series is a SC optical connector (IEC61754-4). It is used for long distance optical transmission line / FTTH / LAN and such.

We also have adapter with shutter and plug with shutter with consideration for safety.

The shutter adopts a metal one so it will definitely cut off high powered laser beam as well.

Specification	n
Incombine Inco	SM: 0.5dB or less
Insertion loss	GI: 0.3dB or less
Return loss	SM (AdPC polishing): 40dB or more
	SM (PC polishing): 22dB or more
	GI (PC polishing): 22dB or more

LC Optical Connectors

▶ LGC-700 Series



LGC-700 series is a LC optical connector (IEC61754-20).

The LC optical connector has the same lock structure as the modular jack connectors (RJ45) that is used for LAN and is possible to easily lock and unlock.

We also have adapter with shutter with single core and 2 core types with consideration for safety.

The shutter adopts a metal one so it will definitely cut off high powered laser beam as well.

Specificati	on	
Insertion Loss	SM: 0.4dB or less	

Plastic Optical Fiber Connectors

▶ LGP Series



LGP series is a POF (Plastic Optical Fiber) connector.

We have prepared the following plugs for the LGP series.

 $LGP-Z0005 \ldots SMI \ type \ 2 \ core \ type. \ Compatible \ with \ high \ speed \ link \ / \ IEEE 1394b, \ S200, \ S401.$

LGP-Z0006 ... F05 type (IEC60874-17) single core type. Simplified lock and latch lock are prepared.

LGP-Z0007 ... F07 type (IEC61754-16) 2 core type. Simplified lock and lever lock are prepared.

Prepared with tension tag type for narrow pitch mounting.

Specification

Insertion Loss LGP-Z0005 type: 2dB or less

LGP-Z0006 type: 3dB or less

Service & Solutions

Available for customization (special order)

At HTK we not only handle products in the catalog but will accept orders for semi customized products based on existing products. Also newly designed fully customized products. We will make optimum suggestions according to the customer's needs. We can handle inquiries for prototypes as well as requests for 3D printing, machining, wire cutting and such. We also have evaluation test facilities, so please feel free to consult us anytime

1 Specification Discussion

Our sales staff will carefully go over each requirement that the customer has (usage, specifications, conditions of use etc.).



2 Design

After confirming the requirements submitted by the customer, our designer will base these requirements to design the product. Considering detailed specification towards development, we will make a proposal.



Prototype /
Prototype Estimate

Once you, the customer acknowledges the content of the proposal, we will correspond with a prototype. We will materialize the image size and specification.

4 Evaluation / Verification

When we receive the approval from the customer for the final drawing, then we will evaluate and verify the product.



When the final specification is verified, we will show the final mass production estimate and will accept orders at our company after you give your approval.





6 Production / Delivery

After the order is received, we will start production. After conducting shipment testing for the first lot, we will package and ship to the customer.

■ Examples of Customized Pin Headers

We make optimum suggestions for customers on such requests as I want to make a reverse insertion prevention structure, I want to secure the current capacity per pin by increasing the distance between the terminals, I want to match it to the height of other parts, I want to change the pin length to the optimum length, etc.







Compatible with Cable Harness

Our company does not just sell connectors but also handle cable harness products as well.

We provide customers with quality assurance as cable harness products and man-hour reduction with collective arrangement.

Procedures up to mass production will proceed in the same process as the custom procedures above.







Soldering

^{*} It is possible to customize products other than the pin header to the customer's needs.

1 REFLOW SOLUTION

It is possible to implement connectors with different mounting methods with 1 Reflow process, solving production problems such as reduction of process and high density. We not only have SMT compatible products, but also through hole reflow compatible products as well. We are not only selling connectors but provide an advanced proposal to solve problems for our customers.

HTK's
reflow-corresponding
connectors
drastically reduce
the number of
processes and

realize
high densification
with
the 1 Reflow
process!



We have many applicable products in our lineup!

■ Product Compatible with 1 Reflow Process



HDR Series 0.8mm Pitch I/O



MOD Series Modular Jack Connectors



Sockets for SD Memory Cards



LPC Series
2mm Pitch Connectors

SMT

Called surface mount technology and is one of the methods used to mount electronic components on a printed circuit board.

By mounting on the surface, mounting on both sides of the board becomes possible, and contributes to a higher density board and downsizing equipment.

To mount electronic components, a chip mounter is used. Basically after a cream solder printer is used to solder print to the top of the board, the chip mounter is mounted. Thereafter, heat is applied in a reflow furnace to melt the solder and fix the parts to the board.




Through Hole Reflow

Unlike the conventional DIP mount method, the through hole reflow method uses a reflow furnace with a through-hole prepared in advance.

Like the SMT, the through-hole reflow method achieves the automatic mount and reflow-process mount without losing the soldering strength of the through-hole soldering. HTK has been developing products which correspond to the through-hole 1 reflow method.

These products provide a one-time reflow process which allows simultaneous mounts of a SMT-corresponding product and a reflow-corresponding product.



Fill the solder paste in the through hole.



Mount the part and perform the reflow process.



Simultaneous soldering by reflow and by SMT are achieved



The soldering surface is also connected to the through hole by the surface tension.



■ Trade Name HONDA TSUSHIN KOGYO CO., LTD.

■ Business Desighn, Manufacture and sale of electronic components (Connectors)

■ Established June 14, 1947

■ **Head Office** Osaki MT Building, 5-9-11, Kitashinagawa, Shinagawa-ku, Tokyo

141-0001 JAPAN

■ Business Base Tokyo Head Office (Shinagawa Ward, Tokyo)

Osaka Sales Office (Osaka City, Osaka Prefecture) Nagoya Sales Office (Nagoya City, Aichi Prefecture)

■ Production Base Azumino Factory (Azumino City, Nagano Prefecture)

Shenzhen Factory (Shenzhen City, China)

■ Overseas Related HTK EUROPE LTD. (ENGLAND)

Companies HTK C&H (THAILAND) LTD. (THAILAND)

HTK C&H ASIA PACIFIC PTE .LTD. (SINGAPORE) HTK C&H HONG KONG LTD. (HONG KONG)



Head Office



Azumino Factory

HTK, after being founded in 1932 as a precision screw machining company, had started plug and jack conectors for communication equipment. As a manufacturer specializing in interconnects/connectors, we have contributed to the development of ICT infrastructure in Japan. We are proud of our wide range of design skills cultivated over 80 years in our business, and develop products for our customers by combining our diverse knowledge and our practice of "working closely with our customers" to respond to various customer needs.

Product developed using technology and know-how of long-term reliability and robustness, that was cultivated from connectors for devices that continue to be used for a long time, such as communication equipment and machine tools, are not only used in communications and industrial fields but also in other fields such as consumer, automotive, medical and security.

We will continue to contribute to the development of society by creating products that are unique to "HTK" for new markets.













